

NOVOHALL Rotary Sensor Non-contacting

RSC-2800 Incremental Industrial









Special Features

- Non-contacting, magnetic technology
- Measuring range 360°
- Available with push-on coupling or marked shaft
- Simple mounting
- Protection class IP54, IP65, IP67
- Long life
- Very small hysteresis
- High resolution 12 bits
- Linearity < ±0.5 %
- Other configurations see separate data sheets

Applications

- Manufacturing Engineering (textile machinery, packaging machinery, sheet metal and wire machinery)
- Automation technology
- Medical engineering

The RSC-2800 sensor utilizes a contactless magnetic measurement technology to determine the measured angle. Unlike conventional Hall sensors, the orientation of the magnetic field is measured. The position information corresponding to the angular position is transmitted via a variety of analog and digital interfaces (see separate data sheets).

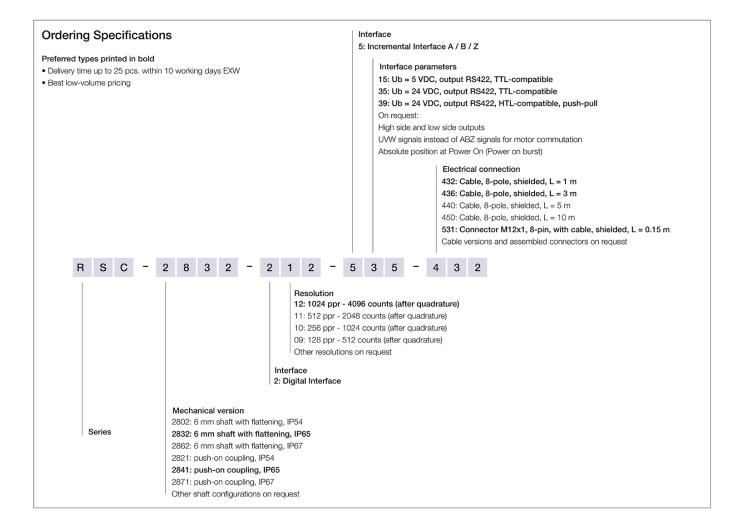
The housing is made of a special high grade temperature-resistant plastic material. Elongated slots allow simplicity in mounting together with ease of mechanical adjustment.

Three shaft options are available, including a push-on coupling option that ensures fast and simple installation.

Description		
Material	Housing: high grade, temperature resistant plastic PPS-GF40/SF50	
	Shaft: stainless steel, X8CrNiS18-9 1.4305	
Mounting	With 2 screws M4 and washers	
Max. fastening torque	max. 180 Ncm	
of mounting screws		
Bearing	Sintered bronze bushing	
Electrical connection	Cable 4x 2x 0.25 mm² (AWG 24), TPE, shielded / Connector M12x1, A-coded with cable L = 0.15 m	
Mechanical Data		
Dimensions	See dimension drawing	
Mechanical travel	360° continuous	
Permitted shaft load	20 N (axial / radial)	
static or dynamic		
Torque	0.15 Ncm (IP54), 0.5 Ncm (IP65), 1.0 Ncm (IP67)	
Weight (w/o connection)	approx. 50 g	

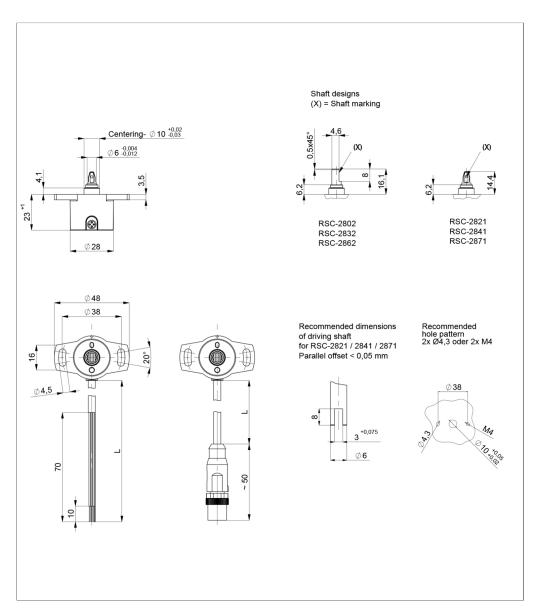


Ordering Specifications





Drawing



CAD data see www.novotechnik.de/en/download/caddata/



When the marking of the shaft is pointing away from the electrical outlet, the output is in the vicinity of the reference pulse (Z).
Rotational direction CW: A leads before B.



Technical Data

Туре	RSC-28251	RSC-282535	RSC-282539
	Supply Voltage 5 VDC, TTL	Supply Voltage 24 VDC, TTL	Supply Voltage 24 VDC, HTL
Measuring range	360°		
Outputs	A+ / A-, B+ / B-, Z+ / Z-		
Level	RS-422, TTL compatible	RS-422, TTL compatible	HTL compatible, Push-Pull
Length Z-pulse	90° electrical, distance between 2 edges A/B		
Pulses per revolution	1024 / 512 / 256 / 128 ppr		
Counts per revolution	4096 / 2048 / 1024 / 512 after quadrature		
Minimum edge separation	8 µs		
Min. input frequency of	32 kHz		
counter input			
Independent linearity	typ. ±0.5 %FS		
Repeatability	≤ ±0.2°		
Hysteresis	≤ ±0.7°, lower hysteresis on request		
Temperature error	±0.375 %FS		
Supply voltage Ub	5 VDC (4.5 5.5 VDC)	24 VDC (18 30 VDC)	24 VDC (18 30 VDC)
Current consumption w/o load	typ. 20 mA	typ. 10 mA	typ. 10 mA
Polarity protection	yes (supply lines)		
Short circuit protection	yes (all outputs vs. GND and supply voltage)	yes (all outputs vs. GND)	yes (all outputs vs. GND and supply voltage)
Ohmic load at outputs	≥ 120 Ω per channel A / B / Z	≥ 120 Ω per channel A / B / Z	≥ 120 Ω per channel A / B / Z
nsulation resistance (500 VDC)	≥ 10 MΩ		
Environmental Data			
/ibration IEC 60068-2-6	20 g, 5 2000 Hz, Amax = 0.75 mm		
Shock IEC 60068-2-27	50 g, 6 ms		
Protection class DIN EN 60529	IP54 / IP65 / IP67		
Operating temperature	-40 +85°C		
	-25 +85°C (connector M12)		
ife	> 50 Mio. movements (mechanically)		
unctional safety	If you need assistance in using our products in safety-related systems, please contact us		
MTTF (IEC 60050)	246 years	126 years	
EMC Compatibility			
EN 61000-4-2 ESD (contact/air discharge)	4 kV, 8 kV		
EN 61000-4-3 Electromagnetic fields (RFI)	10 V/m		
EN 61000-4-4 Fast transients (burst)	1 kV		
EN 61000-4-6 Cond. disturbances (HF fields	s) 10 V eff.		
EN 55016-2-3 Radiated disturbances	Industrial and residential area		

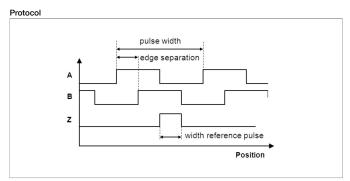
Connection Assignment

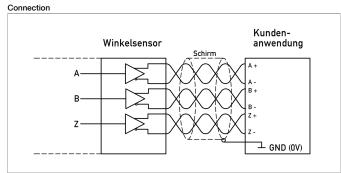
Connection Assignment		
Signal	Cable	Connector
	code 4	code 5
Supply voltage Ub	WH	Pin 1
GND	BN	Pin 2
A-	GN	Pin 3
A+	YE	Pin 4
B-	GY	Pin 5
B+	PK	Pin 6
Z-	RD	Pin 8
Z+	BU	Pin 7





Technical Data

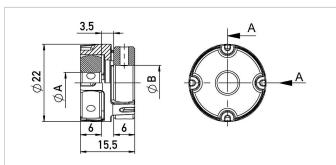






Sensor Mounting





7-106-G-

Backlash-free, double cardanic shaft coupling for Ø6 mm to Ø6 mm, Ø6.35 mm or Ø10 mm, mounting via 2 threaded pins with internal

hexagon

 $\begin{array}{ll} \mbox{Material} & \mbox{Aluminium, PEEK} \\ \mbox{Operating temp.} & -40 \dots +160 ^{\circ} \mbox{C} \\ \mbox{Transferable} & \leq 1 \mbox{ Nm} \end{array}$

torque

 Displacement
 rad. ≤ 0.1 mm, angl. ≤ 0.45°

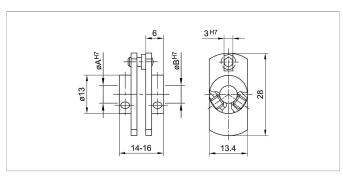
 P/N
 Type
 ØA / ØB [mm]

 400103910
 Z-106-G-6
 6 / 6

 400103912
 Z-106-G-6,35
 6 / 6.35

 400103913
 Z-106-G-10
 6 / 10





Z-104-G-6

Fork coupling with low backlash for Ø6 mm. Mounting with 2 cylinder head screws M3 with internal hexagon.

Angle screwdriver DIN 911 AF 1.5 included in

delivery.

Material Stainless Steel, driving pin

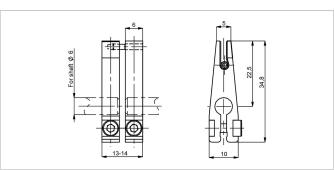
polished

Displacement ≤ 1 mm

 P/N
 Type
 ØA / ØB [mm]

 400005690
 Z-104-G-6
 6 / 6





Z-105-G-6

Backlash-free fork coupling for Ø6 mm. Mounting with 1 cylinder head screw M3 with internal hexagon.

Angle screwdriver DIN 911 AF 2.5 included in

delivery. Material

Aluminium, anodized (black)

Driving pin and spring

hardened ≤ 5 Ncm

Transferable torque

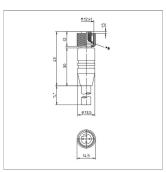
Displacement ≤ 1 mm

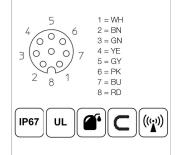
P/N Type 400005691 Z-105-G-6



Connector System M12







EEM-33-86/90/92

Lead wires

M12x1 Mating female connector, 8-pin, straight, A-coded, with molded cable, shielded, IP67, open ended

Plug housing	PA	
Cable sheath	PUR, \emptyset = max. 8 mm,	
	-25 +80°C (moved)	
	-50 +80°C (fixed)	

P/N	Туре	Length
400005629	EEM-33-86	2 m
400005635	EEM-33-90	5 m
400005637	EEM-33-92	10 m

PP, 0.25 mm²

[IP67] Protection class IP67 DIN EN 60529

Protection class IP68 DIN EN 60529



Very good Electromagnetic Compatibility (EMC) and shield systems





Suited for applications in dragchains



UL - approved



IP68



Connecting Options on request



M12 connector

- Customized lengths
- 3-, 4-, 6- and 8-pole versions
- Protection class IP68
- Ordering codes of standard versions see ordering specifications



Molex Mini Fit jr.

- Customized length and lead wires
- 3-, 4- and 6-pole versions
 On request



Tyco AMP Super Seal

- Pin- and bushing housing
- Customized lengths
- 3-, 4- and 6-pole versions
- Protection class IP67
- On request



- Molex Mini Fit jr.

 Customized length and lead wires

 3-, 4- and 6-pole versions



Deutsch DTM 04

- Pin- and bushing housing
 Customized lengths
 3-, 4- and 6-pole versions

- Protection class IP67
- On request



ITT Cannon Sure Seal connector

- Customized lengths
- 3-, 4- and 6-pole versions



- Protection class IP67
- On request



Novotechnik Messwertaufnehmer OHG P.O.Box 4220 73745 Ostfildern (Germany) Horbstrasse 12 73760 Ostfildern (Germany) Phone +49 711 4489-0 Fax +49 711 4489-118 info@novotechnik.de www.novotechnik.de



© Mar 23, 2020