

NOVOHALL Rotary Sensor Non-contacting

RSC-2800 Ratiometric Mobile Applications









Special Features

- Non-contacting, magnetic technology
- Measuring range up to 360°
- Available with push-on coupling or marked shaft
- Simple mounting
- Protection class IP54, IP65, IP67
- Long life
- Very small hysteresis
- High resolution 12 bits
- Linearity < ±0.5 %
- Optimized for use in mobile applications with highest EMC requirements such as ISO pulses and high interferences to ISO 11452
- European E1 approved
- Other configurations see separate data sheets

Applications

• Mobile working machines (industrial trucks, construction machinery, agricultural and forestry machinery)

The RSC-2800 sensor utilizes a contactless magnetic measurement technology to determine the measured angle. Unlike conventional Hall sensors, the orientation of the magnetic field is measured. The position information corresponding to the angular position is transmitted via a variety of analog and digital interfaces (see separate data sheets).

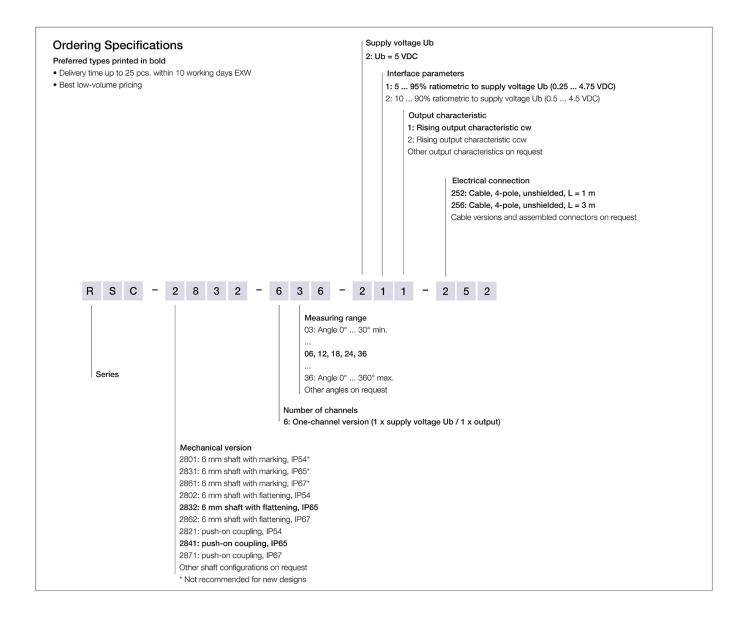
The housing is made of a special high grade temperature-resistant plastic material. Elongated slots allow simplicity in mounting together with ease of mechanical adjustment.

Three shaft options are available, including a push-on coupling option that ensures fast and simple installation.

Description	
Material	Housing: high grade, temperature resistant plastic PPS-GF40/SF50
	Shaft: stainless steel, X8CrNiS18-9 1.4305
Mounting	With 2 screws M4 and washers
Max. fastening torque	max. 180 Ncm
of mounting screws	
Bearing	Sintered bronze bushing
Electrical connection	Cable 4x 0.5 mm² (AWG 20), TPE, unshielded
Mechanical Data	
Dimensions	See dimension drawing
Mechanical travel	360° continuous
Permitted shaft load	20 N (axial / radial)
static or dynamic	
Torque	0.15 Ncm (IP54), 0.5 Ncm (IP65), 1.0 Ncm (IP67)
Weight	approx. 50 g

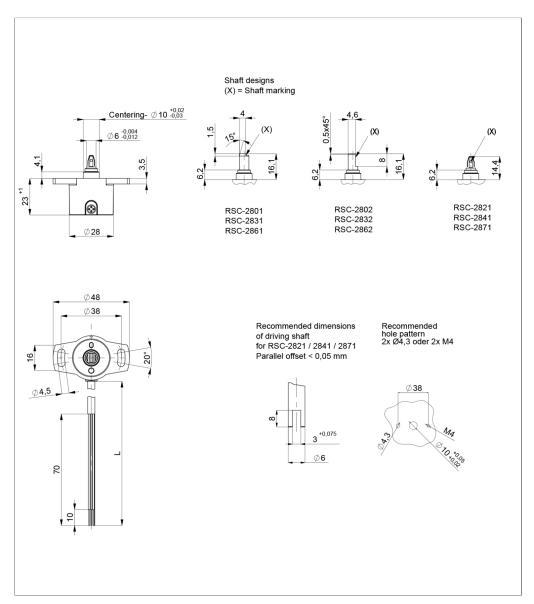


Ordering Specifications





Drawing



CAD data see www.novotechnik.de/en/download/caddata/



When the marking of the shaft is pointing towards the electrical outlet, the sensor output is near the electrical center position.



Technical Data

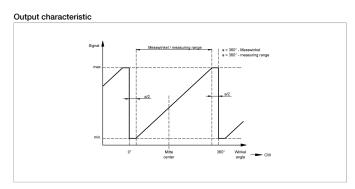
Туре	RSC-282
Output signal	ratiometric to supply voltage Ub
	5 95% (0.254.75 V)
	10 90% (0.5 4.5 V)
Load	≥1 kΩ
Number of channels	1
Update rate	typ. 5 kHz
Measuring range	0 30° up to 0 360° in 10°-steps
Independent linearity	≤ ±0.5 %FS
Resolution	12 bits
Repeatability	≤±0.1°
Hysteresis	≤±0.1°
Temperature error	Measuring range 30 170°: typ. ±0.625 %FS, Measuring range > 180°: typ. ±0.31 %FS
Supply voltage Ub	5 VDC (4.5 5.5 VDC)
Current consumption w/o load	typ. 15 mA (typ. 8 mA on request)
Polarity protection	yes (supply lines)
Short circuit protection	yes (vs. GND and supply voltage Ub)
Insulation resistance (500 VDC)	≥ 10 MΩ
Environmental Data	
Max. operational speed	800 rpm
Vibration IEC 60068-2-6	20 g, 5 2000 Hz, Amax = 0.75 mm
Shock IEC 60068-2-27	50 g, 6 ms
Protection class DIN EN 60529	IP54 / IP65 / IP67
Operating temperature	-40 +85°C
Life	> 50 Mio. movements (mechanically)
Functional safety	If you need assistance in using our products in safety-related systems, please contact us
MTTF (IEC 60050)	356 years
EMC Compatibility	
ISO 11452-2 Radiated HF-fields	30 V/m
ISO 11452-5 Radiated HF-Fields, stripline	60 V/m
CISPR 25 Radiated emission	Level acc. ECE-R10
Emission/Immunity E1	acc. to ECE-R10


Connection Assignment

Signal	Cable
	code 2
Supply voltage Ub	GN
GND	BN
Signal output	WH
Do not connect / not assigned	YE

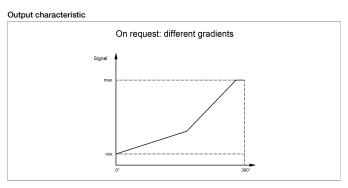


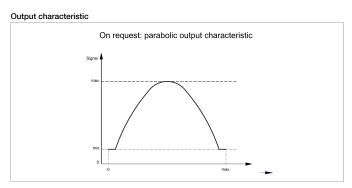
Technical Data Output Characteristics





On request: trapezoid output characteristic

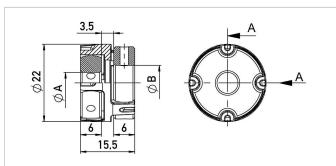






Sensor Mounting





7-106-G-

Backlash-free, double cardanic shaft coupling for \emptyset 6 mm to \emptyset 6 mm, \emptyset 6.35 mm or \emptyset 10 mm, mounting via 2 threaded pins with internal

hexagon

 $\begin{array}{ll} \mbox{Material} & \mbox{Aluminium, PEEK} \\ \mbox{Operating temp.} & -40 \dots +160 ^{\circ} \mbox{C} \\ \mbox{Transferable} & \leq 1 \mbox{ Nm} \end{array}$

torque

 Displacement
 rad. ≤ 0.1 mm, angl. ≤ 0.45°

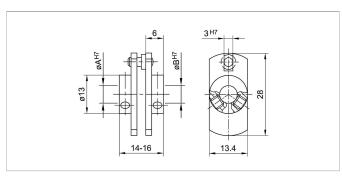
 P/N
 Type
 ØA / ØB [mm]

 400103910
 Z-106-G-6
 6 / 6

 400103912
 Z-106-G-6,35
 6 / 6.35

 400103913
 Z-106-G-G-10
 6 / 10





Z-104-G-6

Fork coupling with low backlash for Ø6 mm. Mounting with 2 cylinder head screws M3 with internal hexagon.

Angle screwdriver DIN 911 AF 1.5 included in

delivery.

Material Stainless Steel, driving pin

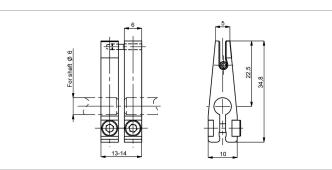
polished

Displacement ≤ 1 mm

 P/N
 Type
 ØA / ØB [mm]

 400005690
 Z-104-G-6
 6 / 6





Z-105-G-6

Backlash-free fork coupling for Ø6 mm. Mounting with 1 cylinder head screw M3 with internal hexagon.

Angle screwdriver DIN 911 AF 2.5 included in

≤ 5 Ncm

delivery. Material

Aluminium, anodized (black)
Driving pin and spring

hardened

Transferable

torque

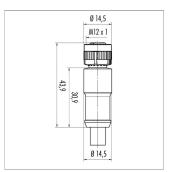
 $\frac{\text{Displacement}}{\text{P/N}} \leq 1 \text{ mm}$ $\overline{\text{Type}}$

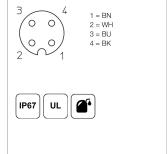
400005691 Z-105-G-6



Connector System M12







EEM-33-35/36/37

M12x1 Mating female connector, 4-pin, straight, A-coded, with molded cable, not shielded, IP67,

open ended

Plug housing PA

Cable sheath PUR, $\emptyset = \text{max. 6 mm}$,

-40 ... +85°C (fixed)

Lead wires PP, 0.34 mm²

P/N	Туре	Length	
400056135	EEM-33-35	2 m	
400056136	EEM-33-36	5 m	
400056137	EEM-33-37	10 m	

IP67 Protection class IP67 DIN EN 60529

IP68 Protection class IP68 DIN EN 60529



Very good Electromagnetic Compatibiliy (EMC) and shield systems



Very good resistance to oils, coolants and lubricants



Suited for applications in dragchains



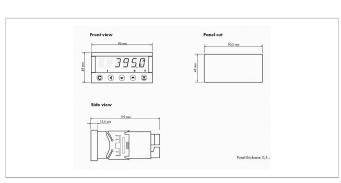
UL - approved





Signal Processing





MAP-4000

Multifunctional measuring device with digital display for direct connection of potentiometric and normalized signals.

- Supply voltage 10...30 VDC, 80...250 VDC or AC
- High accuracy up to 0.1%
- Adjustable supply voltage for sensors 5...24 V
- Temperature coefficient 100 ppm/K
- Optional RS 232, RS 485, analog output, limited switch
- Complete data see separate data sheet



Connecting Options on request



M12 connector

- Customized lengths
- 3-, 4-, 6- and 8-pole versions
- Protection class IP68
- Ordering codes of standard versions see ordering specifications



Molex Mini Fit jr.

- Customized length and lead wires
- 3-, 4- and 6-pole versions
 On request



Tyco AMP Super Seal

- Pin- and bushing housing
- Customized lengths
- 3-, 4- and 6-pole versions
- Protection class IP67
- On request



- Molex Mini Fit jr.

 Customized length and lead wires

 3-, 4- and 6-pole versions



Deutsch DTM 04

- Pin- and bushing housing
 Customized lengths
 3-, 4- and 6-pole versions

- Protection class IP67
- On request



ITT Cannon Sure Seal connector

- Customized lengths
- 3-, 4- and 6-pole versions Protection class IP67
- On request





Novotechnik Messwertaufnehmer OHG P.O.Box 4220 73745 Ostfildern (Germany) Horbstrasse 12 73760 Ostfildern (Germany) Phone +49 711 4489-0 Fax +49 711 4489-118 info@novotechnik.de www.novotechnik.de



© Mar 23, 2020