Siedle Group

NOVOHALL **Rotary Sensor** Non-contacting

RSC-2800





CE

Special Features

- Non-contacting, magnetic technology
- Measuring range up to 360°
- Available with push-on coupling or marked shaft
- Simple mounting
- Protection class IP54, IP65, IP67
- Long life
- Very small hysteresis
- High resolution 12 bits
- Linearity $< \pm 0.5 \%$
- Other configurations see separate data sheets



Applications

- Manufacturing Engineering (textile machinery, packaging machinery, sheet metal and wire machinery)
- Automation technology
- Medical engineering

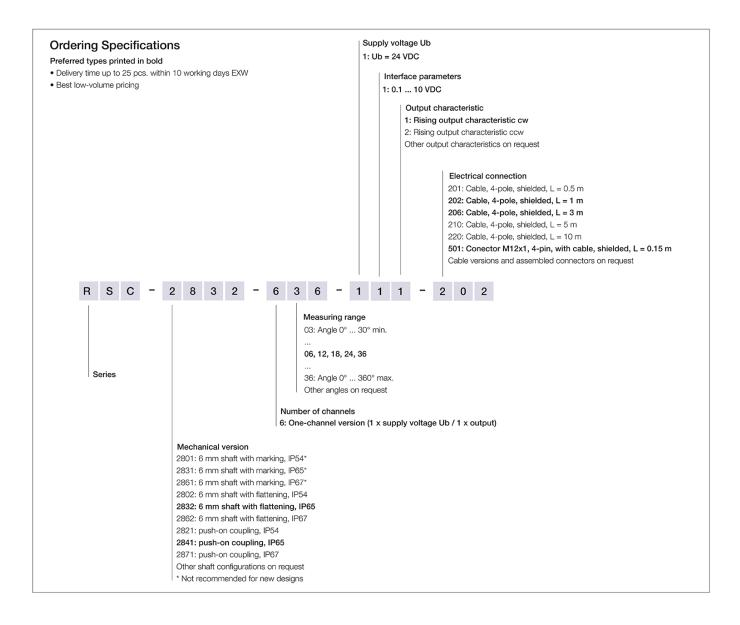
The RSC-2800 sensor utilizes a contactless magnetic measurement technology to determine the measured angle. Unlike conventional Hall sensors, the orientation of the magnetic field is measured. The position information corresponding to the angular position is transmitted via a variety of analog and digital interfaces (see separate data sheets). The housing is made of a special high grade temperature-resistant plastic material. Elongated slots allow simplicity in mounting together with ease of mechanical adjustment.

Three shaft options are available, including a push-on coupling option that ensures fast and simple installation.

| Description | | | | |
|-----------------------|---|--|--|--|
| Material | Housing: high grade, temperature resistant plastic PPS-GF40/SF50 | | | |
| | Shaft: stainless steel, X8CrNiS18-9 1.4305 | | | |
| Mounting | With 2 screws M4 and washers | | | |
| Max. fastening torque | max. 180 Ncm | | | |
| of mounting screws | | | | |
| Bearing | Sintered bronze bushing | | | |
| Electrical connection | Cable 4x 0.5 mm² (AWG 20), TPE, shielded / Connector M12x1, A-coded with cable L = 0.15 m | | | |
| | | | | |
| Mechanical Data | | | | |
| Dimensions | See dimension drawing | | | |
| Mechanical travel | 360° continuous | | | |
| Permitted shaft load | 20 N (axial / radial) | | | |
| static or dynamic | | | | |
| Torque | 0.15 Ncm (IP54), 0.5 Ncm (IP65), 1.0 Ncm (IP67) | | | |
| Weight | approx. 50 g | | | |

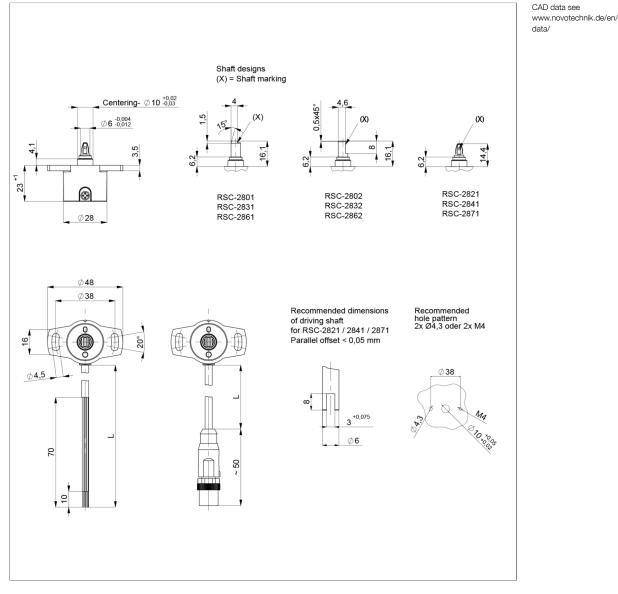


Ordering Specifications





Drawing



www.novotechnik.de/en/download/cad-



When the marking of the shaft is pointing towards the electrical outlet, the sensor output is near the electrical center position.



Technical Data

| Туре | RSC-2811 |
|---|---|
| Output signal | 0.1 10 V |
| Load | ≥ 10 kΩ |
| Number of channels | 1 |
| Update rate | typ. 5 kHz |
| Measuring range | 0 30° up to 0 360° in 10°-steps |
| Independent linearity | ≤ ±0.5 %FS |
| Resolution | 12 bits |
| Repeatability | ≤ ±0.1° |
| Hysteresis | ≤ ±0.1° |
| Temperature error | Measuring range 30 170°: ≤ ±0.94 %FS, Measuring range > 180°: ≤ ±0.5 %FS |
| Supply voltage Ub | 24 VDC (18 30 VDC) |
| Current consumption w/o load | typ. 15 mA (typ. 8 mA on request) |
| Polarity protection | yes (supply lines) |
| Short circuit protection | yes (vs. GND and supply voltage Ub) |
| Insulation resistance (500 VDC) | ≥ 10 MΩ |
| Environmental Data | |
| Max. operational speed | 800 rpm |
| Vibration IEC 60068-2-6 | 20 g, 5 2000 Hz, Amax = 0.75 mm |
| Shock IEC 60068-2-27 | 50 g, 6 ms |
| Protection class DIN EN 60529 | IP54 / IP65 / IP67 |
| Operating temperature | -40 +85°C |
| | -25 +85°C (connector M12) |
| Life | > 50 Mio. movements (mechanically) |
| Functional safety | If you need assistance in using our products in safety-related systems, please contact us |
| MTTF (IEC 60050) | 107 years |
| EMC Compatibility | |
| EN 61000-4-2 ESD (contact/air discharge) | 4 KV, 8 KV |
| EN 61000-4-3 Electromagnetic fields (RFI) | 10 V/m |
| EN 61000-4-4 Fast transients (burst) | 1 kV |
| EN 61000-4-6 Cond. disturbances (HF fields) | |
| EN 61000-4-8 Magnetic fields | 3 A/m |
| EN 55011 Noise radiation | Class B |
| EN 55011 Noise radiation | Class B |

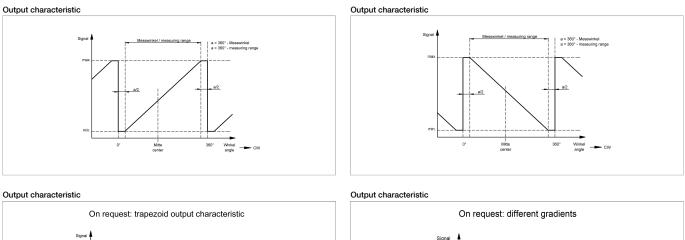
Connection Assignment

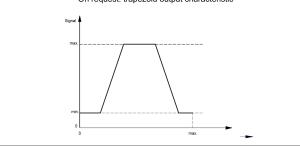
| Signal | Cable | Connector | |
|-------------------------------|--------------------------------|-----------|--|
| | code 2 | code 5 | |
| Supply voltage Ub | GN | Pin 1 | |
| GND | BN | Pin 3 | |
| Signal output | WH | Pin 2 | |
| Do not connect / not assigned | YE | Pin 4 | |
| | Connect cable shielding to GND | | |

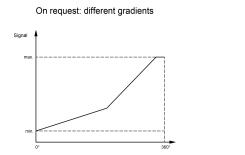




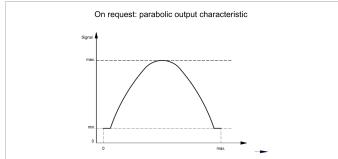
Technical Data Output Characteristics





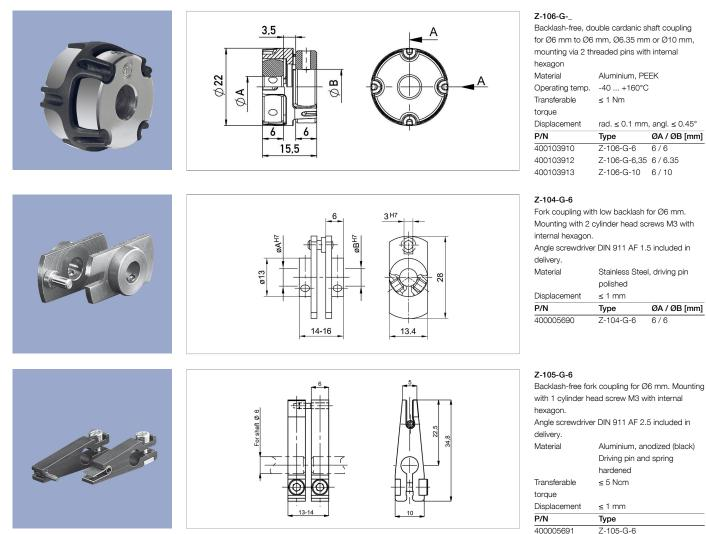


Output characteristic





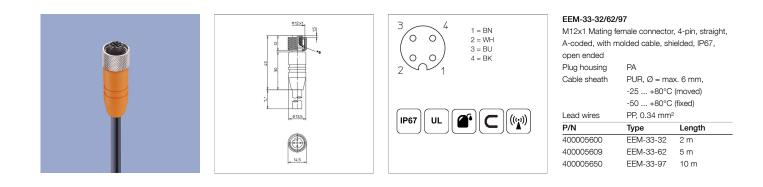
Sensor Mounting



7-105-G-6



Connector System M12





Protection class IP67 DIN EN 60529





Very good Electromagnetic Compatibiliy (EMC) and shield systems

Very good resistance to oils, coolants and lubricants

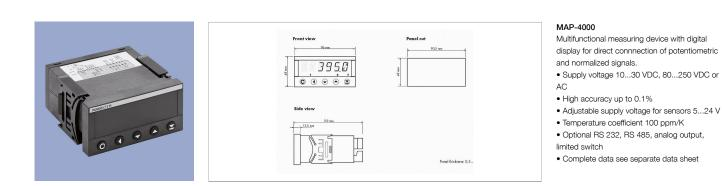




Page 7



Signal Processing





Connecting Options on request



M12 connector

- Customized lengths
- 3-, 4-, 6- and 8-pole versions
- Protection class IP68 Ordering codes of standard versions see ordering specifications



Molex Mini Fit jr.

- Customized length and lead wires
- 3-, 4- and 6-pole versions
 On request

- Tyco AMP Super Seal
 - Pin- and bushing housing Customized lengths
 - 3-, 4- and 6-pole versions
 - Protection class IP67
 - On request



- Molex Mini Fit jr. Customized length and lead wires 3-, 4- and 6-pole versions
- On request



Deutsch DTM 04

- Pin- and bushing housing
 Customized lengths
 3-, 4- and 6-pole versions
- Protection class IP67
- On request



Page 9

- ITT Cannon Sure Seal connector
- Customized lengths
- 3-, 4- and 6-pole versions Protection class IP67
- On request



Novotechnik Messwertaufnehmer OHG P.O.Box 4220 73745 Ostfildern (Germany) Horbstrasse 12 73760 Ostfildern (Germany) Phone +49 711 4489-0 Fax +49 711 4489-118 info@novotechnik.de www.novotechnik.de



© Mar 23, 2020

The specifications contained in our datasheets are intended solely for informational purposes. The documented specification values are based on ideal operational and environmental conditions and can vary significantly depending on the actual customer application. Using our products at or close to one or more of the specified performance ranges can lead to limitations regarding other performance parameters. It is therefore necessary that the end user verifies relevant performance parameters in the intended application. We reserve the right to change product specifications without notice.