

Siedle Group

NOVOHALL Rotary Sensor Non-contacting

RSX-7900 Heavy Duty **CANopen**

Mobile Applications











Special Features

- Very robust design for extreme environmental conditions
- High shaft load 300 N
- Non-contacting, magnetic encoder
- Measuring angles up to 360° in one and multi-channel versions
- Enhanced corrosion protection due to anodized aluminum housing and stainless steel shaft, salt spray resistant
- Excellent linearity
- High resolution to 14 bit
- Unlimited mechanical rotation
- Absolutely impermeable to splash-water IP6K9K
- High temperature resistance to -40...+105°C
- Long life > 100 million movements, even in vibration mounting positions
- For highest EMC requirements such as ISO pulses and interference fields according to ISO 11452 and ECE directive

Applications

- Position measurement in steering systems
- Pivotable vehicle bracings
- Transport systems with several steered axes
- Construction and agricultural machinery

The angle sensor RSX-7900 is designed for use in mobile applications under extreme environmental conditions. The sensor is suitable for a continuously ambitous operating.

The robust full metal housing with a double ball bearing stainless steel shaft and a superior seal concept protects the sensor against various environmental influences.

The high accuracy and reliability of the magnetic angle measurement are further features.

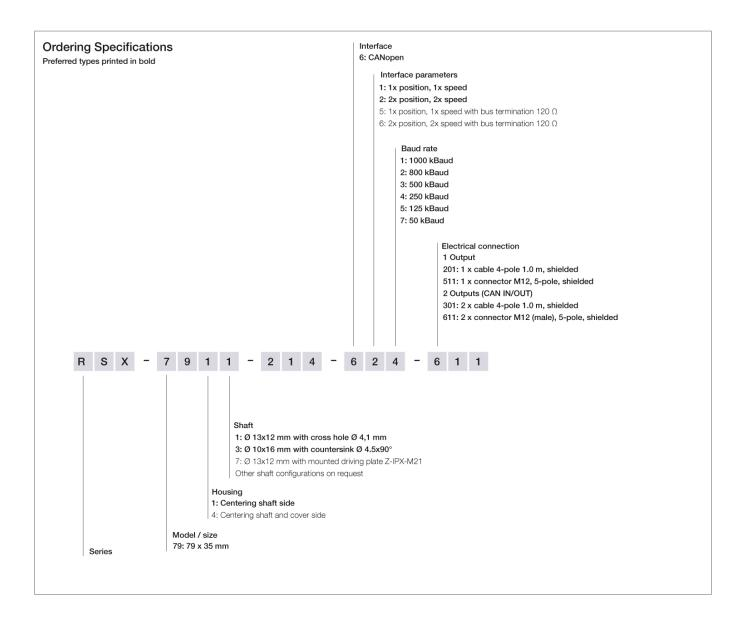
The robust but compact design allows direct mounting of the sensor without additional protective measures.

A variety of shaft versions allows guidance via lever arm or other driving elements.

Description		
Material	Housing: aluminium, anodized, AlMgSi1, salt spray resistant	
	Shaft: stainless steel X10CrNiS18-9 1.4305	
Mounting	With 4 screws M6, screw-in depth 15 mm min.	
Fastening torque of mounting	800 ± 100 Ncm	
Bearing	Double angular ball bearing	
Electrical connection	Connector M12x1, A-coded / Cable with cable screw connection, 4x 0.5 mm² (AWG 20), TPE, shielded	
Mechanical Data		
Dimensions	See dimension drawing	
Mechanical travel	360° continuous	
Permitted shaft load	300 N (axial / radial)	
static or dynamic		
Torque	≤ 4 Ncm	
	Depending on the environmental temperature and standstill time, the necessary force for the inital operating of the shaft may increase	
Weight	approx. 500 g	

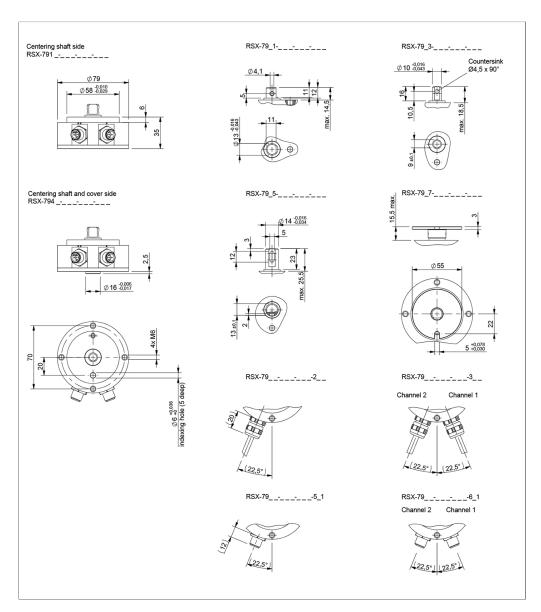


Ordering Specifications





Drawing



CAD data see www.novotechnik.de/en/download/caddata/



When the flattening of the shaft points towards the indexing hole, the sensor is near the electrical center position.



Technical Data



Туре	RSX-79214_6
Measured variables	Position and speed
Measuring range	360°
Number of channels	1/2
Protocol	CANopen protocol to CiA DS-301 V4.2.0, Device profile DS-406 V3.2 Encoder Class C2, LSS services to CiA DS-305 V1.1.2
Programmable parameters	Position, speed, cams, working areas, rotating direction, scale, offset, node ID, baud rate
Node ID	1 127 (default 127)
Baud rate	50 1000 kBaud
Update rate	1 kHz
Resolution position (across 360°)	14 bits
Resolution speed	360°/2^14 ≈ 0.022°/ms
Absolute linearity	1 Channel: ±0.5 %FS, 2 Channels: ±0.85 %FS
Repeatability	≤ ±0.36°
Hysteresis	≤±0.36°
Temperature error	±0.2 %FS
Supply voltage Ub	12/24 VDC (8 34 VDC)
Current consumption w/o load	≤ 100 mA
Overvoltage protection	45 VDC (permanent)
Polarity protection	yes (supply lines)
Short circuit protection	yes (output vs. GND and supply voltage up to 40 VDC)
Insulation resistance (500 VDC)	≥ 10 MΩ
Cross section	0.5 mm² (AWG 20)
Bus termination internal	120 Ω (optionally)
Environmental Data	
Max. operational speed	50 rpm
Vibration IEC 60068-2-6	$20 \text{g}, 5 \dots 2000 \text{Hz}, \text{Amax} = 0.75 \text{mm}$
Shock IEC 60068-2-27	50 g, 6 ms
Protection class ISO 20653	IP67 / IP6K9K (connector M12: IP67)
Operating temperature	-40 +105°C
Life	> 100 Mio. movements
Functional safety	If you need assistance in using our products in safety-related systems, please contact us
MTTF (IEC 60050)	413 years (one-channel) or 303 years (two-channel, per channel)
EMC Compatibility	
ISO 10605 ESD (Handling/Component)	8 kV
ISO 11452-2 Radiated HF-fields	100 V/m
ISO 11452-5 Radiated HF-Fields, stripline	200 V/m
CISPR 25 Radiated emission	Level 4
ISO 7637-2 Pulses on supply lines	(1, 2a, 2b, 3a, 3b, 4, 5) Level 3
ISO 7637-2 Transient Emissions	Level 3
ISO 7637-3 Pulses on output lines	Level 4
EN 13309 Construction machinery	
Emission/immunity E1	acc. to ECE-R10

Connection Assignment

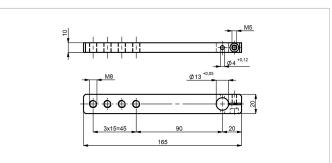
Signal	Connector	Cable
	code 5/6	code 2/3
Supply voltage Ub	Pin 2	BN
GND	Pin 3	WH
CAN_H	Pin 4	GN
CAN_L	Pin 5	YE
CAN_SHLD	Pin 1	Shield
	Connect cable shielding to GND	





Sensor Mounting



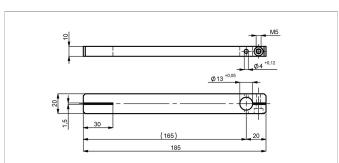


Z-IPX-M01

Lever arm 165 x 20 mm for pivot head drive. Mounted to shaft D = 13 mm with locking pin and screw (both included in delivery)

Material	Aluminium, anodized
P/N	Туре
400105430	Z-IPX-M01




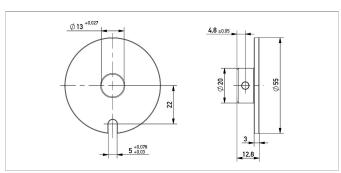


Z-IPX-M11

Lever arm 185 x 20 mm for lever arm drive, clamp connection on dimension 20 mm. Mounted to shaft D=13 mm with locking pin and screw (both included in delivery)

Material	Aluminium, anodized
P/N	Туре
400105431	Z-IPX-M11






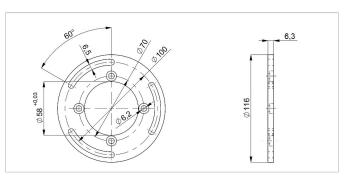
Z-IPX-M21

Driving plate D = 55 mm for lateral shaft drive with locking pin. Mounted to shaft D = 13 mm with locking pin (included in delivery)

Material Aluminium, anodized

Material	Aluminium, anodized
P/N	Туре
400105433	Z-IPX-M21





7-IPX-M31

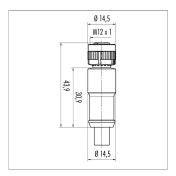
Mounting plate for adjustable mounting on screw-hole circle 100 mm. Assembly material (4 x cylinder head screws) included in delivery

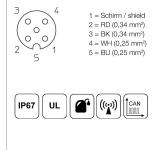
Material Aluminium, anodized	
P/N	Туре
400105432	Z-IPX-M31



Connector System M12







EEM-33-41/42/43

M12x1 Mating female connector, 5-pin, straight, A-coded, with molded cable, IP67, shielded, open ended, CAN-Bus

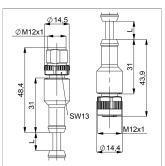
Plug housing PUR

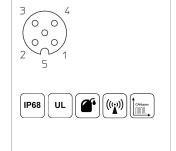
Cable sheath PUR, Ø = 7.2 mm, -25 ... +85°C (fixed)

Lead wires PP, 2x0.25 mm²+2x0.34 mm² P/N Туре Length

EEM-33-41 400056141 2 m 400056142 EEM-33-42 5 m 400056143 EEM-33-43 10 m







EEM-33-44

M12x1 Mating female/male connector, 5-pin, straight, A-coded, with molded cable,

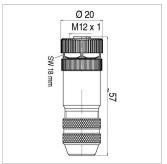
IP68, CAN-Bus

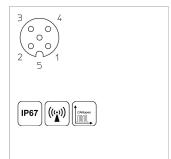
Plug housing PI IR

Cable sheath PUR, $\emptyset = 7.2$ mm,

-25 ... +85°C (fixed) P/N Type Length 400056144 EEM-33-44 5 m







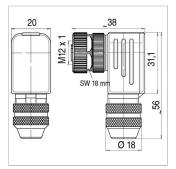
EEM-33-73

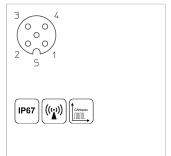
M12x1 Mating female connector, 5-pin, straight, A-coded, with coupling nut, screw termination, IP67, shieldable,

CAN bus

Metal, -40 ... +85°C Plug housing 6 ... 8 mm, max. 0.75 mm² For wire gauge P/N Туре EEM-33-73 400005645







EEM-33-75

M12x1 mating female connector, 5-pin, angled, A-coded, with coupling nut, screw termination, IP67, shieldable, CAN bus, turning and fixing of contact carrier in 90° positions possible.

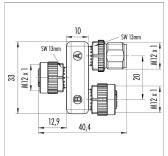
Plug housing Metal, -40 ... +85°C 6 ... 8 mm, max. 0.75 mm² For wire gauge P/N

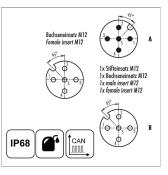
400005646 EEM-33-75



Connector System M12





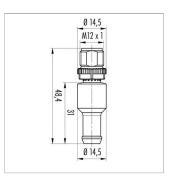


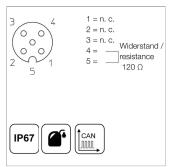
EEM-33-45

M12x1 splitter / T-connector, 5-pin,
A-coded, IP68,1:1 connection,
female - male - female, CAN-Bus
Plug housing PUR, -25 ... +85°C

P/N Type 400056145 EEM-33-45







EEM-33-47

M12x1 terminating resistor, 5-pin, A-coded, IP67, 120 Ω resistance, CAN-Bus

Plug housing PUR, -25 ... +85°C

P/N Type 400056147 EEM-33-47

IP67 Protection class IP67 DIN EN 60529





Very good Electromagnetic Compatibiliy (EMC) and shield systems



Very good resistance to oils, coolants and lubricants



Suited for applications in dragchains



UL - approved





Novotechnik Messwertaufnehmer OHG P.O.Box 4220 73745 Ostfildern (Germany) Horbstrasse 12 73760 Ostfildern (Germany) Phone +49 711 4489-0 Fax +49 711 4489-118 info@novotechnik.de www.novotechnik.de



© Jan 7, 2020